THE VALE OF GLAMORGAN COUNCIL

ENVIRONMENT AND REGENERATION SCRUTINY COMMITTEE: 17TH JANUARY, 2023

REFERENCE FROM CABINET: 15TH DECEMBER, 2022

"C167 UK SHARED PROSPERITY FUND - (EL/PR) (SCRUTINY – ENVIRONMENT AND REGENERATION) –

The Leader presented the report, the purpose of which was to update Cabinet on the UK Shared Prosperity Fund, and to delegate specified powers to named Officers in consultation with the relevant Portfolio Holder relating to the local delivery of the emerging Investment Plan.

As the definitive details of the programme were yet to be received, the report sought to approve the various delegations that would be required in preparation for receipt of the final details.

This was a matter for Executive decision.

Cabinet, having considered the report and all the issues and implications contained therein

RESOLVED –

(1) T H A T the contents of the report be noted.

(2) T H A T delegated authority be granted to the Director of Place (in consultation with the Executive Leader and Cabinet Member for Performance and Resources, the Chief Executive, Head of Finance/Section 151 Officer and Monitoring Officer/Head of Legal and Democratic Services) to approve the use of the UK Shared Prosperity Fund Allocation for internal and externally commissioned projects.

(3) T H A T the Director of Place (in consultation with the Head of Finance/ Section 151 Officer and the Monitoring Officer/Head of Legal and Democratic Services) be authorised to negotiate terms and conditions for the appointment of third party suppliers/providers for internal and externally commissioned projects.

(4) T H A T the Monitoring Officer/Head of Legal and Democratic Services (in consultation with the Head of Finance/Section 151 Officer) be authorised to prepare, complete and execute the required legal documentation to enable third party suppliers/providers to be appointed for internal and externally commissioned projects.

(5) T H A T delegated authority be granted to the Director of Place (in consultation with the Executive Leader and Cabinet Member for Performance and Resources, the Chief Executive, Head of Finance/Section 151 Officer and Monitoring Officer/Head of Legal and Democratic Services) to approve governance and

resources structures to assess and determine applications from third parties to use the UK Shared Prosperity Fund Allocation.

(6) T H A T delegated authority be granted to the Monitoring Officer/Head of Legal and Democratic Services to prepare, complete and execute the required legal documentation with third party grant applicants.

(7) T H A T delegated authority be granted to the Head of Finance/Section 151 Officer (in consultation with the Executive Leader and Cabinet Member for Performance and Resources, Chief Executive, and Director of Place) to approve additions, deletions or transfers to or from the Capital Programme for the UK Shared Prosperity Fund 2022/23 - 2024/25 where required.

(8) T H A T the report be referred to the Environment and Regeneration Scrutiny Committee for its consideration.

(9) T H A T Cabinet receive a further report in due course setting out the decisions for 2022-23.

Reasons for decisions

(1) To note the current position.

(2) To obtain authority to approve the use of the UK Shared Prosperity Fund Allocation for internal and externally commissioned projects.

(3) To obtain authority to appoint third party suppliers/providers for internal and externally commissioned projects.

(4) To obtain authority to prepare, complete and execute the required legal documentation to enable third party suppliers/providers to be appointed for internal and externally commissioned projects.

(5) To obtain authority to approve governance and resources structures to assess and determine applications from third parties to use the UK Shared Prosperity Fund Allocation.

(6) To obtain authority to prepare, complete and execute the required legal documentation with third party grant applicants.

(7) To obtain authority for the funding to be included within the Capital Programme 2022/23 - 2024/25 and maximise the Council's ability to utilise the sum allocated in the best possible manner.

(8) To ensure the appropriate level of scrutiny.

(9) To ensure that Cabinet are kept informed on the use of Shared Prosperity Fund."

Attached as Appendix – Report to Cabinet: 15th December, 2022



Meeting of:	Cabinet
Date of Meeting:	Thursday, 15 December 2022
Relevant Scrutiny Committee:	Environment and Regeneration
Report Title:	UK Shared Prosperity Fund
Purpose of Report:	To update Cabinet on the UK Shared Prosperity Fund, and to delegate specified powers to named Officers in consultation with the relevant Portfolio Holder relating to the local delivery of the emerging Investment Plan.
Report Owner:	Executive Leader and Cabinet Member for Performance and Resources
Responsible Officer:	Director of Place
	The report recommends that this item be referred to the relevant Scrutiny Committee
	Director of Learning and Skills
	Legal Services - Committee Reports
Elected Member and	Operational Manager - Accountancy
Officer Consultation:	Operational Manager – Regeneration
	Team Leader (Economy & Neighbourhood Regeneration)
	Finance Support Manager
	Team Leader (Community Development, External Grants and Funding)
Policy Framework:	This is a matter for Executive decision by Cabinet.



Executive Summary:

The UK Shared Prosperity Fund is part of the UK Government's wider commitment to level up all parts of the UK. It is a mix of revenue and capital funding. The overarching aim of the fund is to build pride in place and increase life chances. Underneath this aim there are three investment priorities: communities and place; supporting local business; and people and skills.

Cabinet (23rd June, 2022, Minute C28 refers) received an update report taking into consideration a prospectus for the UK Shared Prosperity Fund and a conditional funding allocation for the period 2022/23 - 2024/25.

The purpose of this report is to further update Cabinet on the UK Shared Prosperity Fund, and the local delivery of the emerging Investment Plan.

An overview of the local Investment Plan for the Vale of Glamorgan local authority area can be found in Appendix 1.

The funding profile (refer to paragraph 5.1 of this report) for the Vale of Glamorgan is challenging, particularly for 2022/23. This report therefore recommends to delegate specified powers to named officers in consultation with the relevant Portfolio Holder relating to the local delivery of the emerging Investment Plan (Recommendations 2 - 7 inclusive).

Recommendations

- 1. That Cabinet notes the content of this report.
- 2. That delegated authority be granted to the Director of Place (in consultation with the Executive Leader and Cabinet Member for Performance and Resources, the Chief Executive, Head of Finance/Section 151 Officer and Monitoring Officer/Head of Legal and Democratic Services) to approve the use of the UK Shared Prosperity Fund Allocation for internal and externally commissioned projects.
- **3.** That the Director of Place (in consultation with the Head of Finance/Section 151 Officer and the Monitoring Officer/Head of Legal and Democratic Services) be authorised to negotiate terms and conditions for the appointment of third-party suppliers/providers for internal and externally commissioned projects.
- 4. That the Monitoring Officer/Head of Legal and Democratic Services (in consultation with the Head of Finance/Section 151 Officer) be authorised to prepare, complete and execute the required legal documentation to enable third-party suppliers/providers to be appointed for internal and externally commissioned projects.
- 5. That delegated authority be granted to the Director of Place (in consultation with the Executive Leader and Cabinet Member for Performance and Resources, the Chief Executive, Head of Finance/Section 151 Officer and Monitoring Officer/Head of Legal and Democratic Services) to approve governance and resources structures to assess and determine applications from third parties to use the UK Shared Prosperity Fund Allocation.
- 6. That delegated authority be granted to the Monitoring Officer/Head of Legal and Democratic Services to prepare, complete and execute the required legal documentation with third party grant applicants.
- 7. That delegated authority be granted to the Head of Finance/Section 151 Officer (in consultation with the Executive Leader and Cabinet Member for Performance and Resources, Chief Executive, and Director of Place) to approve additions, deletions or transfers to or from the capital programme for the UK Shared Prosperity Fund 2022/23 2024/25 where required.
- **8.** That this report is referred to the Environment and Regeneration Scrutiny Committee for its consideration.
- **9.** That Cabinet receive a further report in due course setting out the decisions for 2022-23.

Reasons for Recommendations

- **1.** To note the current position.
- **2.** To obtain authority to approve the use of the UK Shared Prosperity Fund Allocation for internal and externally commissioned projects.
- **3.** To obtain authority to appoint third-party suppliers/providers for internal and externally commissioned projects.

- **4.** To obtain authority to prepare, complete and execute the required legal documentation to enable third-party suppliers/providers to be appointed for internal and externally commissioned projects.
- 5. To obtain authority to approve governance and resources structures to assess and determine applications from third parties to use the UK Shared Prosperity Fund Allocation.
- **6.** To obtain authority to prepare, complete and execute the required legal documentation with third party grant applicants.
- To obtain authority for the funding to be included within the capital programme 2022/23 - 2024/25 and maximise the Council's ability to utilise the sum allocated in the best possible manner.
- 8. To ensure the appropriate level of scrutiny.
- 9. To ensure that Cabinet are kept informed on the use of Shared Prosperity Fund.

1. Background

- **1.1** Cabinet (23rd June, 2022, Minute C28 refers) received an update report taking into consideration a prospectus for the UK Shared Prosperity Fund and a conditional funding allocation for the period 2022/23 2024/25.
- 1.2 The UK Shared Prosperity Fund is part of the UK Government's wider commitment to level up all parts of the UK. It is a mix of revenue and capital funding. The overarching aim of the fund is to build pride in place and increase life chances. Underneath this aim there are three investment priorities: communities and place; supporting local business; and people and skills. All local authorities in England, Scotland, and Wales are eligible for the fund.
- 1.3 In Wales, the UK Government will support delivery across the four regional strategic geographies which are coterminous with strategic geographies covering City and Growth Deal areas. For South East Wales / Cardiff Capital Region, all local authority allocations will therefore be aggregated at the strategic geography level. The lead authority for South East Wales / Cardiff Capital Region (Rhondda Cynon Taff County Borough Council), has overall accountability for the funding and how the fund operates. In this regard the Vale of Glamorgan Council is required to enter into a Service Level Agreement with the lead authority to access the funding allocation. Each local authority is required to prepare their own local Investment Plan for the lead authority to aggregate into a regional plan, setting out the interventions they wish to deliver and measurable outcomes that reflect local needs and opportunities.
- **1.4** The Multiply element (revenue only) of the funding allocation is a new UK Government programme, which aims to increase the levels of functional numeracy in the adult population across the UK. In this regard discussions between the funding body, Welsh Government and the Welsh Local Government Association are on-going to prevent Multiply from replacing and / or duplicating any existing adult numeracy provision and to determine the most appropriate scale for intervention (national/regional/local).

2. Key Issues for Consideration

2.1 At the above-mentioned meeting, Cabinet resolved:

(7) T H A T the finalised regional Investment Plan linked to the UK Shared Prosperity Fund funding allocation be reported back to Cabinet in due course together with more detailed budget management and governance arrangements relating to the local delivery of the Investment Plan.

(8) T H A T delegated authority be granted to the Director of Place (in consultation with the Executive Leader and Cabinet Member for Performance and Resources, Chief Executive, Head of Finance/Section 151 Officer and Monitoring Officer/Head of Legal and Democratic Services) to undertake all necessary actions to agree the terms of the Service Level Agreement for the UK Shared Prosperity Fund funding allocation.

(9) T H A T delegated authority be granted to the Monitoring Officer/Head of Legal and Democratic Services to prepare, complete and execute the Service Level Agreement for the UK Shared Prosperity Fund funding allocation.

- **2.2** In relation to Resolution (7), the local Investment Plan for the Vale of Glamorgan has been submitted to the lead authority who are coordinating the finalisation of the Regional Investment Plan. It is understood that the lead authority has submitted the Regional Investment Plan to UK Government and we await their sign off of the same.
- **2.3** An overview of the local Investment Plan for the Vale of Glamorgan local authority area can be found in Appendix 1. The local Investment Plan is Vale wide and is subject to legislative provisions, statutory consents, funding, governance and resources structures.
- 2.4 The funding profile (refer to paragraph 5.1 of this report) for the Vale of Glamorgan is challenging, particularly for 2022/23. This report therefore recommends to delegate specified powers to a named officer in consultation with the relevant Portfolio Holder and other relevant officers relating to the local delivery of the emerging Investment Plan (Recommendations 2 7 inclusive within this report).
- **2.5** In relation to Resolutions (8) and (9), the lead authority has circulated a draft Service Level Agreement and this is currently being reviewed prior to finalisation.

3. How do proposals evidence the Five Ways of Working and contribute to our Well-being Objectives?

3.1 The local delivery of the emerging Investment Plan aligns with the five ways of working as follows:

a) Involvement - The local Investment Plan has and will continue to be subject to discussions and engagement with partners as well as wider community engagement. Wide ranging engagement will be a fundamental part of the local Investment Plan and to this end a tailored engagement and communication programme is being developed.

b) Collaboration - The local Investment Plan has and will continue to involve collaboration with other public sector bodies, investors/developers, businesses and third sector.

c) Integration - The delivery of the local Investment Plan creates the opportunity for teams from across the Council to work closely and in an integrated manner to achieve the delivery of economic and social well-being benefits in the Vale of Glamorgan.

d) Prevention - The five ways of working are mutually supportive, and in this regard reduce the risk of delivering piecemeal solutions. The local Investment Plan will focus on delivering projects that make a genuine difference to local areas in the Vale of Glamorgan.

e) Long Term - The UK Shared Prosperity Fund supports the UK Government's wider commitment to level up all parts of the UK. The Levelling Up White Paper published in February 2022 is underpinned by twelve ambitious missions over 10 years and tracked by an annual report that will monitor levelling up progress and ensure the UK government is held to account.

4. Climate Change and Nature Implications

4.1 The prospectus states that investment made under this fund should demonstrate the extent of contribution to environmental considerations such as net zero and nature recovery objectives and any specific commitments by the UK Government and the Welsh Government. To support green growth, the prospectus also states that local authorities should also consider how the local Investment Plan can work with the natural environment to achieve objectives and consider the impact on natural assets and nature.

5. Resources and Legal Considerations

Financial

5.1 The Council's total conditional funding allocation from the UK Shared Prosperity Fund for years 2022/23 - 2024/25 (inclusive) is £14,029,222 and is set out in the table below:

Vale of Glamorgan UK Shared Prosperity Fund: Funding Profile				
Funding Sources	2022/23	2023/24	2024/25	Total
UK Shared Prosperity Fund Allocation (excluding Multiply)	£1,408,556	£2,817,113	£7,380,836	£11,606,505

Multiply Allocation	£732,449	£845,134	£845,134	£2,422,717
Total UK Shared Prosperity Fund Allocation	£2,141,005	£3,662,247	£8,225,970	£14,029,222

5.2 Although match funding is not required, the prospectus states that local authorities are strongly encouraged to consider match funding from the private, public and third sectors and leverage options when selecting communities and place and supporting local business interventions to fund. This will maximise the value for money and impact of the fund.

Employment

5.3 The resourcing of the emerging local Investment Plan will be considered by the Director of Place as part of an overall resource plan to ensure the Council is positioned to respond accordingly and maximise all funding sources available.

Legal (Including Equalities)

- **5.4** The Council is required to enter into a Service Level Agreement with the lead authority to access the funding allocation. The Service Level Agreement will be executed as a deed under the common seal.
- **5.5** Subject to completion of the Service Level Agreement, the local Investment Plan will be managed in accordance with the Council's Constitutional requirements with separate and specific legal advice being sought in relation to subsidy control rules, and procurement and financial implications on a case-by-case basis.
- **5.6** The Council is obliged to have regard to Subsidy Control rules each time they award financial assistance ('a subsidy'), including grants, which are required to meet the relevant legal requirements set out in the Subsidy Control Act 2022.

6. Background Papers

Cabinet (23rd June, 2022), <u>The Levelling Up Fund (Round 2) and UK Shared Prosperity</u> <u>Fund</u>, Minute C28

Department for Levelling Up, <u>Housing and Communities - UK Shared Prosperity Fund:</u> prospectus (Published 13th April, 2022, Updated 1st August, 2022)

UK Shared Prosperity Fund: Vale of Glamorgan Emerging Headlines, September 2022

The UK Shared Prosperity Fund (SPF) sets out:

<u>4 Objectives</u> (from the Levelling Up White Paper) that any investment case should address:

- Boost productivity, pay, jobs and living standards (private sector)
- Spread opportunities and improve public services,
- Restore a sense of community, local pride and belonging,

• Empower local leaders and communities,

These are linked to <u>3 Investment Priorities</u>:

- Communities and Place
- Supporting Local Business
- People and Skills

In response, the Vale of Glamorgan SPF is based on an understanding of both local need and opportunities. The **<u>challenges the area faces</u>**¹ are based on both recent evidence base analysis and current external pressures. The 3 *structural challenges* are:

- 1. Pockets of **persistent inequality**
- 2. Economic opportunities and health and well-being imperatives to reduce emissions and switch to net zero
- 3. A need to support locally significant **sectors and jobs** while laying the foundations for growth in green and digital **future facing skills and sectors**

The Council is mindful of the need to ensure its SPF Investment Plan responds to **the immediate** challenge of the **cost of living crisis** and linked on-going Covid recovery/Brexit impacts.

There is one further local context challenge (**rural population**) which the Council faces related to the costs and complexity associated with delivery of services and support for rural villages and less densely populated parts of the area. This includes issues around transportation (and the costs) of getting to town based services or facilities.

¹ See Appendix A for supporting material for the evidence themes. This is intended as visual prompt to support the emerging investment areas – it is not intended to replace the detailed and thorough local evidence base – namely the Assessment of current and future well-being. It is an external view of some key challenges and opportunities.

In response to this evidenced need we set out the **headline opportunities** that will form the basis of the SPF investment plan project prioritisation for the Council:

- Greater efficiencies of delivery and improved outcomes from lessons learned and current projects(Community Renewal & Leader scheme e.g. effectiveness of targeted neighbourhoods hubs)
- Regional dividend from joint working /scale of delivery across the Cardiff Capital Region
- Maximising local assets within the area, including the Barry masterplan priority zones, the Cardiff airport sites and a range of public and Council-owned assets.

Emerging investment themes – local and regional priorities

Although engagement work is on-going both with local and regional stakeholders and partners, early scoping work has identified a number of programme proposal areas, and these have been used to embark on discussions at a regional level. *As engagement and project ideas are developed these will be subject to refinement.*

1) Communities and Place programme proposal areas are:

- Priority communities: Levelling-Up support for 'left behind' communities both of geography and interest, including action to sustainably offset cost of living crisis.
- The Vale Town Centres Programme: Support for the revitalisation of our urban and rural towns.
- Growing the Vale Volunteering community
- Community and place-based events programme: Targeting well-being, culture, arts and heritage.
- Green communities and resilient infrastructure: Supporting our ambition to create a zero carbon Vale by 2050 with an emphasis on sustainable transport
- Communities and place feasibility studies

2) Supporting Local Business programme proposal areas are:

- Investment in high quality workspace provision across the Vale: Prioritising SMEs and Social Enterprise.
- Priority sector support programme (including supply chain support): Food & farming, tourism, creative clusters and advanced engineering and manufacturing. *Potential link to regional investments*
- Business growth and innovation support (inc social enterprise). Potential link to regional investments
- Business decarbonisation and resource efficiency programme. *Potential link to regional investments*
- Business start-up (including social enterprise). Potential link to regional investments
- Support for destination marketing The Vale.
- Local business support feasibility studies
- Supporting regional initiatives (VoG)

3) People and Skills programme proposal areas² are:

- Priority Communities Outreach activity, including learning disability support, mentoring and pathways to employment
- Local skills
- Support for young people

and with Council involvement in two regional projects:

- Regional Employability Model: Joint Commissioning (Remaining in FE)
- Regional Employability Model: Joint Commissioning (Upskilling at work)

Key Interventions

Communities & Place	Interventions
Priority Communities/ Cost of Living	W13: Community measures to reduce the cost of living, including through measures to improve energy efficiency and combat fuel poverty.
Town Centres Programme	W1: Funding for improvements to town centres and high streets, including better accessibility for disabled people, including capital spend and running costs
Volunteering	W9: Funding for impactful volunteering and/or social action projects to develop social and human capital in local places.
Community and place-based events programme	W6: Support for local arts, cultural, heritage and creative activities.
Green communities and resilient infrastructure	W7: Support for active travel enhancement and other small-scale green transport infrastructure projects(W13: Community measures to reduce the cost of living, including through measures to improve energy efficiency, and combat fuel poverty and climate change).
Communities and place feasibility	W14: Funding to support relevant feasibility studies.

² The projects are further along the development cycle due to regular ESF and CRF engagement locally and regionally.

Supporting Local Business	Intervention (s)
Investment in high quality workspace provision	W22: Investing in enterprise infrastructure and employment/innovation site development projects. This can help to unlock site development projects which will support growth in places.
Priority sector support programme	W19: Increasing investment in research and development at the local level. Investment to support the diffusion of innovation knowledge and activities, in both economically important and emerging areas. Support the commercialisation of ideas, encouraging collaboration and accelerating the path to market so that more ideas translate into industrial and commercial practices. Investment in doctoral training centres.
Business growth and innovation support	W23: Strengthening local entrepreneurial ecosystems and supporting businesses at all stages of their development to start, sustain, grow and innovate, including through local networks.
Business decarbonisation	W29: Supporting decarbonisation and improving the natural environment whilst growing the local economy. Taking a whole systems approach to invest in infrastructure to deliver effective decarbonisation across energy, buildings and transport and beyond, in line with our legally binding climate target. Maximising existing or emerging local strengths in low carbon technologies, goods and services to take advantage of the growing global opportunity.
Business start-up (including social enterprise	W24: Funding for new and improvements to existing training hubs, business support offers, 'incubators' and 'accelerators' for local enterprise (including social enterprise) which can support entrepreneurs and start-ups through the early stages of development and growth by offering a combination of services including account management, advice, resources, training, coaching, mentorship and access to workspace.
Support for destination marketing	W17: Funding for the development and promotion (both trade and consumer) of the visitor economy, such as local attractions, trails, tours and tourism products more generally.
Local business support feasibility studies	W31: Funding to support relevant feasibility studies.

People & Skills	Intervention (s)
Priority Communities Outreach activity	W34: Employment support for economically inactive people: Intensive and wrap- around one-to- one support to move people closer to mainstream provision and to gain and retain employment, including wraparound support to people undertaking apprenticeships, supplemented by additional and/or specialist life and basic skills (digital, English, maths* and ESOL) support where there are local provision gaps.
Young people	W43: Funding to support engagement and softer skills development for young people, with regard to the work of Careers Wales/Working Wales.
Local skills	W39: Support for local areas to fund local skills needs. This includes technical and vocational qualifications and courses up to level 2 and training for vocational licences relevant to local area needs and high-value qualifications where there is a need for additional skills capacity that cannot be met through mainstream funding.

Indicative budgets

Investment Priority	Project Area	TOTAL Allocation (£)	Capital Costs (£)	Revenue costs (£)
	Cost of Living issues (W13)	1,428,108	405,758	1,022,350
	Town Centres Programme (W1)	1,356,123	602,721	753,402
	Volunteering (W9)	200,907	-	200,907
Communities and Place	Community and place-based events programme (W6)	200,907	-	200,907
	Green communities and resilient infrastructure (W7)	1,663,502	683,084	980,417
	Communities and place feasibility studies (W14)	100,454	-	100,454
	TOTAL	4,950,001		
	Investment in high quality workspace provision (W22)	778,338	545,577	232,762
Supporting Local Business	Business training hubs, business support, incubators and accelerators (W24)	951,027	-	951,027

ROTHWELL DRAFT #10 100922					
	Business growth (inc. social enterprise) and innovation support (W23)	1,518,013	404,803	1,113,210	
	Business decarbonisation (W29)	404,803	-	404,803	
	Priority sector support (W19)	759,006	-	759,006	
	Support for local destination marketing (W17)	50,600	-	50,600	
	Local business support feasibility studies (W31)	151,801	-	151,801	
	TOTAL	4,613,588			
	Priority communities outreach (W34)	990,922	175,110	815,813	
People & Skills	Local skills (W39)	144,414	-	144,414	
	Support for young people (W43)	704,465	-	704,465	
	TOTAL	1,839,801			
Multiply	Support for numeracy skills and vocational skills, working with young people, parent, unemployed and employed (W44 – 53, excluding W48)	2,422,717	-	2,422,717	
	TOTAL	2,422,717			
	Supporting regional initiatives (VoG focused – not included in total)	203,114	-	203,114	

Indicative Outputs and Outcomes

Interventi	on Outputs		Outcomes	
W1	 M2 public realm improved/created 	4520	 Increased footfall 	5
			 Increased visitor numbers. 	5
			Reduced vacancy rates.	5
			 Improved accessibility. 	5
			 Improved perception of facilities/amenities. 	5

RUTHWELL DRAFT	#10 100922		APPENDIX	Ŧ
W6	 Number of organisations receiving grants. Number of local events or activities supported. 	20 2	 Jobs safeguarded Increased visitors (%) Improved engagement numbers (%) 	10 5 5
W7	 Amount of new or improved cycleways of paths M2 	1,664	 Increased use of cycleways or paths (%) 	5
W9	 Number of volunteering opportunities supported. Number of projects. 	50 10	 Improved engagement numbers (%) 	10
W13	 Number of organisations receiving grants. Number of households receiving support. 	36 714	 Greenhouse gas reduction (%) 	10
W14	 Number of feasibility studies supported. 	4	 Increased number of projects arising from funded studies (%) 	2
W17	 Number of businesses receiving non- financial support Number of local events or activities supported 	50 2	 Increased footfall % Improved perception of attractions % 	5 5
W19	 Number of businesses receiving non- financial support Number of businesses receiving grants Number of potential entrepreneurs provided assistance to be business ready 	100 50 50	 Number of new businesses created Number of businesses introducing new products to the firm Number of new to market products Number of new business with improved productivity 	10 30 15 15
W22	 Number of businesses receiving non- financial support Number of potential entrepreneurs provided assistance to be business ready Number of commercial buildings developed or improved 	80 40 1	 Jobs created Number of new businesses created 	12 10

ROTHWELL DRAFT	#10 100922		APPENDIX 1	-
W23	 Number of businesses receiving non- financial support Number of businesses receiving grants Number of potential entrepreneurs provided assistance to be business ready 	240 50 120		97 24
W24	 Number of businesses receiving non- financial support Number of businesses receiving grants Number of potential entrepreneurs provided assistance to be business ready 	216 26 108		82 22
W29	 Number of businesses receiving grants Number of potential entrepreneurs provided assistance to be business ready Number of decarbonisation plans developed 	122 15 1	 Greenhouse gas reduction (%) 	5
W31 W34	 Number of feasibility studies supported. Number of economically inactive people engaging with keyworker support services 	2 138	funded studies (%)	1 80
	 Number of economically inactive people supported to engage with the benefits system Number of people supported to access basic skills Number of people accessing mental and physical health support leading to employment 	100 200 50	 Number of people reporting increased employability through development of interpersonal skills funded by SPF Number of people with basic skills Number of people in supported employment Number of people engaging with mainstream healthcare services 	120 140 45 40 150

				-
	 Number of people supported to engage in job-searching Number of people receiving support to gain employment Number of people supported to gain a qualification of complete a course 	200 150 150	 Number of people engage in job searching following support Number of people in employment (& self- employment) following support 	50
W39	 Number of people receiving support to gain a vocational licence Number of people supported to gain a qualification of complete a course 	28 20	 Number of people in employment (& self-employment) following support Number of people in education/training Number of economically active individuals engages in mainstream skills, education or training. 	45 24 20
W43	 Number of people supported to access basic skills Number of people supported to engage in life skills Number of people supported to gain a qualification of complete a course 	190 150 90	 Increased number of people gaining qualifications, licences and skills Increased number of people engaged in life skills support following interventions 	40 60

MULTIPLY		W44	W45	W46	W47	W49	W50	W51	W52	W53
OUTPUTS	 Number of adult numeracy courses run in a local area through Multiply 	20	30		30	20	30	20		15
	 Number of people participating in Multiply funded courses 	600	300	40	450	375	450	600	40	301
	 Number of people achieving a qualification Number of courses developed in collaboration with employers 	100	50	5	333	281 15	333		5	100
	 Number of people referred from partners onto upskill courses 	150	100	30	100	200	100	350		150
	 Number of different cohorts participating in numeracy courses (e.g. learners in prison, parents etc) 		1	3					3	15

ROTHWELL DRAF	Г #10 100922							A	APPENDIX	X 1
OUTCOMES	 Number of adults achieving maths qualifications up to, and including, Level 2 	100	75	5	333	281	333		5	110
	 Number of adults participating in maths qualifications and courses up to, and including, Level 2 	540	270	20	405	338	405	540	20	260

Appendix A SPF supporting material for Evidence

This contains some key graphics to support the evidence messages. This is a simple summary –more detailed analysis and assessments can be found in the link in the footnote³.

In response, the Vale of Glamorgan SPF is based on an understanding of both local need and opportunities. The **challenges the area faces** are based on both recent evidence base analysis and current external pressures. The 3 **structural challenges** are:

- 1. Pockets of **persistent inequality**
- 2. Economic opportunities and health and well-being imperatives to reduce emissions and switch to net zero
- 3. A need to support locally significant **sectors and jobs** while laying the foundations for growth in green and digital **future facing skills and sectors**

The Council is mindful of the need to ensure its SPF Investment Plan responds to **the immediate** challenge of the **cost of living crisis** and linked on-going Covid recovery/Brexit impacts.

3

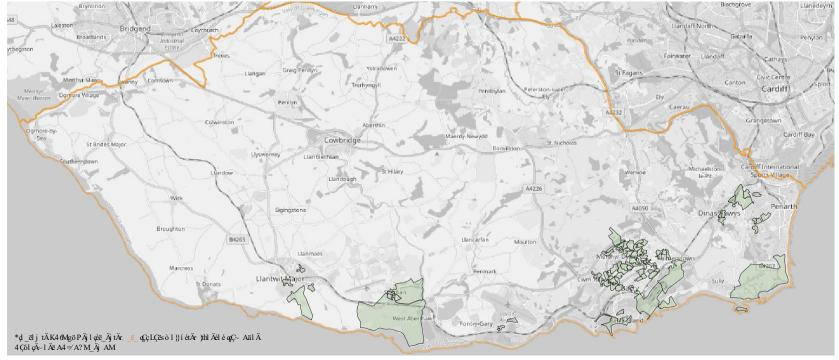
- <u>Demographic Report</u> a detailed analysis of past, current and future population changes and trends.
- Education and Economy Report an analysis of education and skills, employment and earnings, economic growth and housing.
- <u>Health and Communities Report</u> an analysis of key health indicators, healthy behaviours, social and cultural well-being.
- <u>Environment and Transport Report</u> an analysis of the climate and nature emergency, habitats, flooding, transport and energy.

<u>A View of the Vale of Glamorgan – An Assessment of Current and Future Well-being</u> – the assessment summary document, brings together the findings of four key reports, which provide an in-depth review of each subject but also illustrate the interconnected nature of well-being. The four in-depth reports are:

There is one further local context challenge (**rural population**) which the Council faces related to the costs and complexity associated with delivery of services and support for rural villages and less densely populated parts of the area. This includes issues around transportation (and the costs) of getting to town based services or facilities.

Persistent Inequality

The distribution or, issues around and impacts of inequality are well rehearsed and well understood within the Council and local partners. To illustrate this simply the following map shows the geographical concentration of hotspots of population where there are 1.5x (at a minimum) higher rates of people with no qualifications than the vale average. This is 2011 census data so can be updated later in 2022/23 with 2021 census data.



Reduce emissions and switch to net zero

This shows two examples for a national data set⁴ which measures access to

⁴ AHAH is a multi-dimensional index for Great Britain measuring how "healthy" neighbourhoods are derived from data on:

Access to retail outlets (fast food outlets, pubs, off-licences, tobacconists, gambling outlets)

Access to health services (GPs, hospitals, pharmacies, dentists, leisure services)

Air quality (green space, air pollution)

Access to natural environment (green spaces including parks and recreational spaces,

blue space including rivers, canals and lakes). It can be found here https://data.cdrc.ac.uk/dataset/access-healthy-assets-hazards-ahah

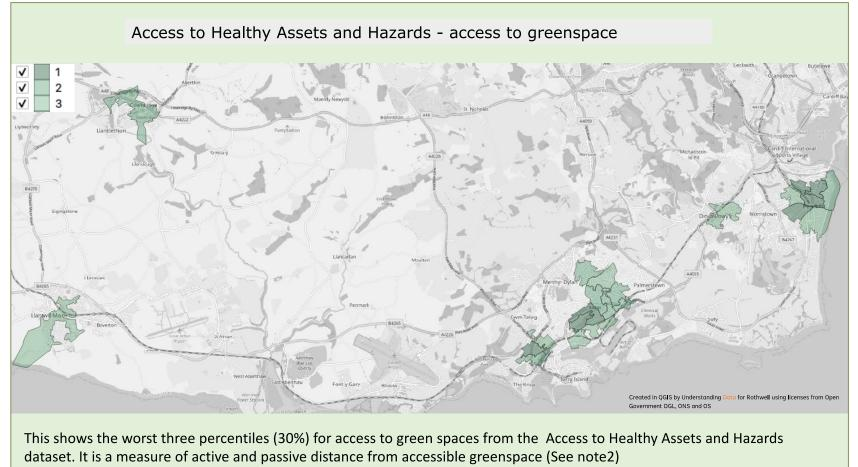
Across the Vale:

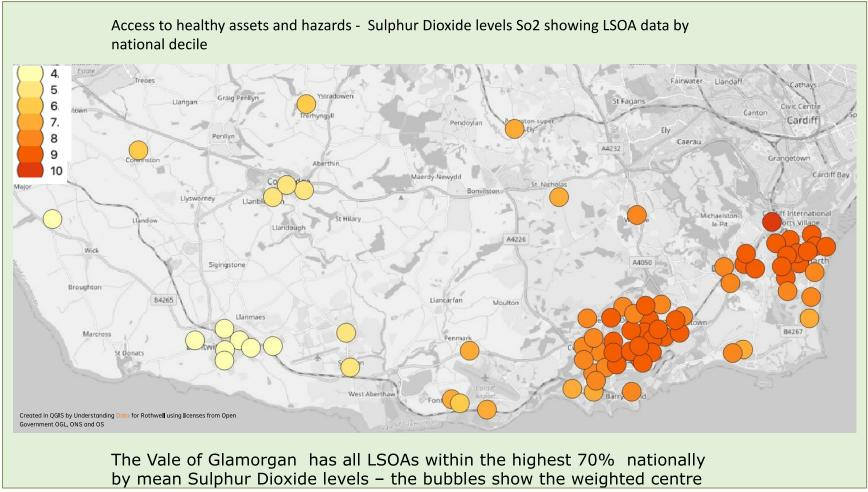
19,000 people live in neighbourhoods ranked in worst 30% for access to green spaces⁵ & 40% of residents (54,000) live in neighbourhoods ranked in worst 30% for So2⁶ emission levels.

⁵ The greenspace indicator labelled as 'active' is based on the distance people have to travel to their nearest greenspace access point conducive to physical activity.

⁶ SO2 is also known to combine with nitrogen oxides and ammonia to form particulate matter which has serious health implications

Emissions of sulphur dioxide have fallen by 98 per cent since 1970, to 136 thousand tonnes in 2020. Emissions decreased by 13 per cent from 2019 to 2020, dropping to the lowest level in the time series. This was driven by a decline in coal use in power stations, continuing a long-term decrease in emissions from this source. Stricter limits being placed on the sulphur content of liquid fuels has also reduced emissions in the long-term.





Sectors and jobs – foundations for growth in green and digital

To illustrate both some of the challenges and opportunities facing the area the table below sets out the change and share using an alternative sector definition linked to some of the current national growth agendas. This data is from UK Business Counts and uses the local units measure. It is not intended as a 100% capture of the economy locally - local data and analysis goes into further detail about the mix of sectors and wider issues around skills needs and development.

	2021 Share		% Change	2010-21
	Vale of Glamorgan	Wales	VoG	Wales
Advanced manufacturing	0.8	0.7	0.0	-4.8
Digital industry	14.1	10.1	76.7	37.4
Marine industry	0.1	1.0	-50.0	9.2
Energy (& Renewables)	10.1	10.3	40.7	52.4
KIBS & OECD Top 10 R&D sectors	34.4	29.9	38.7	27.1
SEMTA Engineering definition (2010)	15.2	16.9	26.7	23.6
Tourism	29.1	34.8	22.5	5 15.0
Overall total			35.4	24.9

Covid recovery, Brexit adjustments and costs of living⁷, Rural challenges

⁷ House of Commons Library Research Briefing Domestic energy prices

Cost of Living Energy prices & Rural Issues

The energy price cap increased by 12% in October 2021 and 54% in April 2022. The April increase is equivalent to £700 more across a year for 'typical' levels of dual fuel consumption paid by direct debit.

Higher wholesale prices, especially after Russia invaded Ukraine, have led some to forecasts that the cap could increase by a further 30-50% in October 2022.

Low-income households spend a larger proportion than average on energy and food so will be more affected by price increases

The table & map⁸ below shows the reliance in some area (rural) on heating oil, and the cost hotspots which rely solely on heating oil to heat their homes. This illustrates one of the many current pressures across the Vale from costs of living pressures, exacerbated for some outside the towns where alternative source sot heat homes are not available.

Middle super output layer			Annual costs to heat home
(MSOA) name MSOA names		Oil	2021 £
The Vale of Glamorgan 015 Barry Island Y	Ynys y Barri	0.04	442
The Vale of Glamorgan 005 Penarth P	Penarth	0.08	627
The Vale of Glamorgan 007 Gibbonsdown G	Gibbonsdown	0.04	675
The Vale of Glamorgan 009 Palmerstown P	Palmerstown	0.06	718
The Vale of Glamorgan 006 Dinas Powys D	Dinas Powys	1.37	747
The Vale of Glamorgan 013 Barry West G	Gorllewin y Barri	:	758
The Vale of Glamorgan 011 Llantwit Major L	Llanilltud Fawr	2.38	772
The Vale of Glamorgan 014 Rhoose & Airport Y	Y Rhws a'r Maes Awyr	1.67	786
The Vale of Glamorgan 004 Llandough & Cogan L	Llandochau a Cogan	0.07	812
The Vale of Glamorgan 008 Lower Penarth & Sully P	Penarth Isaf a Sili	0.36	823
The Vale of Glamorgan 012 Barry East D	Dwyrain y Barri	:	831
The Vale of Glamorgan 010 Barry Dyfan & Illtyd Y	Y Barri Dyfan ac Illtyd	0.22	837
The Vale of Glamorgan 003 Peterston-super-Ely & Wenvi L	Llanbedr-y-fro a Gwen	16.65	927
The Vale of Glamorgan 001 Ogmore-by-Sea & Llandow O	Ogwr a Llandŵ	16.85	968
The Vale of Glamorgan 002 Cowbridge Y	Y Bont-faen	10.38	1020

⁸ Table 1f: Percentage of dwellings by main fuel type or method of heating used in central heating by middle layer super output area, England and Wales, up to financial year ending 2021 & Table 1e: Median estimated energy cost (£/year) by middle layer super output area, England and Wales, up to financial year ending 2021 both part of Energy Efficiency of Housing, England and Wales, middle layer super output area, all records up to financial year ending March 2021. These statistics were created using domestic, record-level EPC data published on Open Data Communities by the Department for Levelling Up, Housing and Communities (DLUHC).

