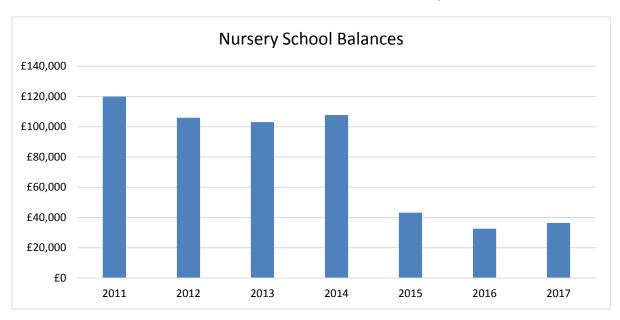
# School Balances from 31<sup>st</sup> March 2011 to 31<sup>st</sup> March 2017

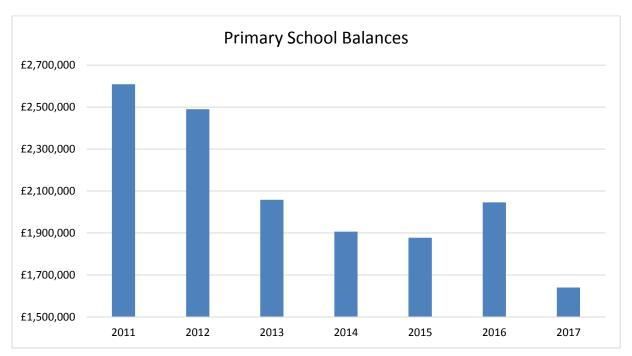
## **Nursery Schools**

Nursery school balances have decreased from £119,889 at 31<sup>st</sup> March 2011 to £36,353 as at 31<sup>st</sup> March 2017, a decrease of 70% over the period.



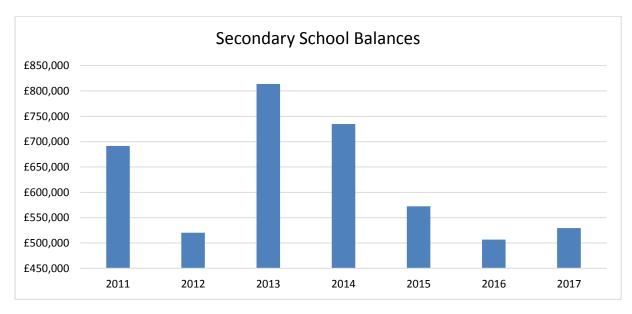
# **Primary Schools**

Primary school balances have decreased from £2,609,141 at 31<sup>st</sup> March 2011 to £1,640,123 on 31<sup>st</sup> March 2017, a decrease of 40% over the period.



#### **Secondary Schools**

Secondary school balances have decreased from £691,493 at March 2011 to £529,299 at 31<sup>st</sup> March 2015, a decrease of 23% over the period.

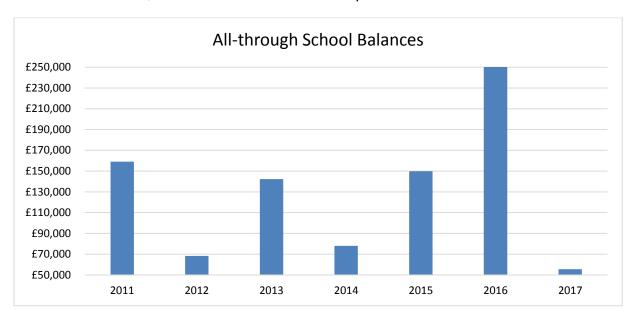


#### All-through School (age 3-19)

Ysgol Bro Morgannwg amalgamated with Ysgol Nant Talwg in the 2014/15 financial year.

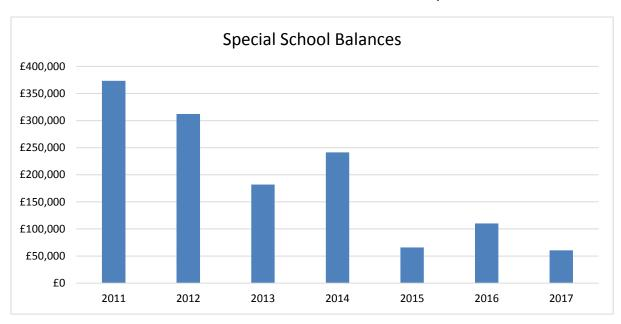
The graph below shows the combined balances of the separate primary and secondary schools prior to amalgmation.

The combined budget has reduced from £159,012 at 31<sup>st</sup> March 2011 to £55,514 as at 31<sup>st</sup> March 2017, a decrease of 65% over the period.



### **Special School**

Special school balances have decreased from £373,300 as at 31<sup>st</sup> March 2011 to £60,528 as at 31<sup>st</sup> March 2017, a decrease of 84% over the period.



#### **Total Balances**

Total school balances have decreased from £3,952,835 as at  $31^{st}$  March 2011 to £2,321,817 as at  $31^{st}$  March 2017, a decrease of £1,631,018 or 41% over the period.

Total balances reduced by £624,531 in the last financial year.

